Writing Linear Equations

In This Unit:

- 1. Given slope and y-intercept
- 2. Given slope and a point
- 3. Given two points
- 4. Parallel and perpendicular lines

No Bellwork 01/26/2012		

Lesson 5.1 Given Slope and y-Intercept

What You Need to Know:

Slope-Intercept Form: y=mx+b, where m is slope and b is the y-intercept

REMEMBER: the slope ALWAYS comes before the x!

Given Slope and y-Intercept

Write an equation of the line in slope-intercept form.

Slope is -2, y-intercept is 5

Slope is 1, y-intercept is -4

Slope is 4, y-intercept is 0

Slope is 0, y-intercept is 2

A car charges a flat fee of \$40 and an additional \$.20 per mile to rent an automobile. Write an equation to model the total charge C (in dollars) in terms of n, the number of miles driven. Complete the table using the equation.

Miles (n)	50	10 0	20 0	30 0
Total (C)				

Lesson 5.2 Given Slope and a Point

What You Need to Know:

To write an equation, you need SLOPE and y-INTERCEPT.

A point is not always the y-intercept!

Use point-slope form when given a point and slope.

Point-Slope Formula: y-y1=m(x-x1) when given (x1,y1)

Remember: Slope is $\frac{Rise}{Run}$.

Given Slope and a Point

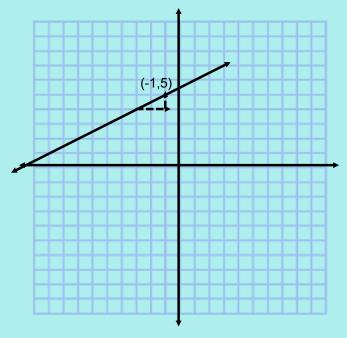
Write an equation of the line that passes through the point and has the given slope.

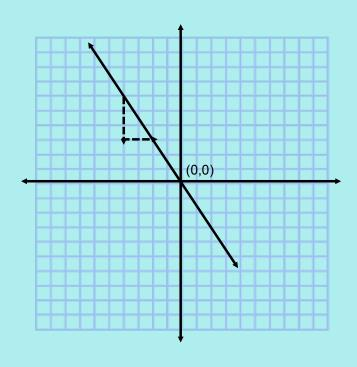
$$(4,5)$$
, m=-1

$$(2,6), m=0$$

Given Slope and a Point Cont.

Write an equation of the line shown.





Homework Assignment

Worksheet
"Writing Equations Given Slope and a Point"

Bellwork 01/27/2012

Use point-slope form to write the equation passing through the given point with the given slope.

Lesson 5.3 Given Two Points

What You Need to Know:

_		4.0	_	_	
$T \land$	write an	Aduation	you need !	and	7
IU	wille all	euualion.	vou neeu .	allu	

If you don't know the slope, you can find it using the slope formula!

You can use ANY of the two given points for the point-slope formula!

Point-Slope Formula: $y-y^1=m(x-x^1)$ when given $(x^1,y^1)^{}$

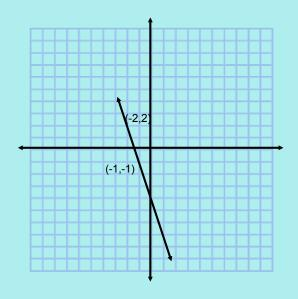
Remember: Slope is $\frac{Rise}{Run}$.

Given Two Points

Write an equation of the line that passes through the points.

$$(0,7), (1,-1)$$

$$(-2,-3), (0,3)$$



Homework Assignment

Worksheet
"Writing Equations Given Two
Points"

Bellwork 01/30/2012

Use point-slope form to write the equation passing through the given points.

1.
$$(1,-1)$$
, $(2,-3)$

$$M = \frac{-3+(+1)}{2-1}$$

$$M = -2$$

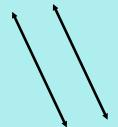
2)
$$y-(-1)=2(x-1)$$

 $y+1=-2x+2$
 $y=-2x+1$

Lesson 5.4 Parallel and Perpendicular Lines

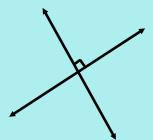
What You Need to Know:

Parallel Lines



Parallel lines NEVER intersect. Both lines have the SAME slope.

Perpendicular Lines



Perpendicular lines intersect at a right angle. The lines have OPPOSITE RECIPROCAL slope.

Perpendicular slopes are the opposite reciprocal of each other.

Example: $\frac{3}{4}$ becomes $-\frac{4}{3}$

Parallel Lines

Write an equation of the line <u>parallel</u> to the given line and passes through the given point.

$$y=4x-1$$
, (2,3)
 $M=4$, (2,3)
 $Y-3=4(x-2)$
 $Y=4x-8$
 $Y=4x-1$
 $Y=4x-1$

y=-2x+3, (1,-1)

$$M = -2$$
, (1,-1)
 $Y - (-1) = -2(x-1)$
 $Y + 1 = -2x + 2$
 $Y = -2x + 1$

Perpendicular Lines

Write an equation of the line <u>perpendicular</u> to the given line and passes through the given point.

Write an equation of the line perpasses through the given point
$$y=2x-1$$
, $(2,4)$
 $M=2$
 $M=3$
 M

Homework Assignment

Worksheet
"Writing Equations for Parallel and
Perpendicular Lines"

Best-Fit Lines

What You Need to Know:

To find the best-fit line:

- 1. Plot the points.
- 2. Draw a line through the middle of the points.
- 3. Pick any two points ON the line.
- 4. Find the slope using the two points.
- 5. Write the equation using point-slope form.

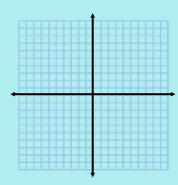
Point-Slope Formula: y-y1=m(x-x1) when given (x1,y1)

Remember: Slope is $\frac{y^2-y^1}{x^2-x^1}$.

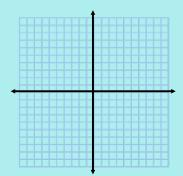
Best-Fit Lines

Write an equation of the line that passes through the points.

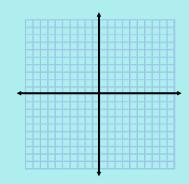
X	у
1	3
2	5
3	8
4	9
5	11
6	12



X	y
1	7
2	0
3	1
4	0
5	7
6	6



X	у
0	0.8
1.1	2.2
1.9	2.9
2.5	3.6
3.1	4.0
4.3	5.3



Homework Assignment

Worksheet "Best-Fit Lines"

Lesson 5.4

January 29, 2012